

INDICATORS OF PARTICIPATION IN HRDA'S ACTIVITIES 2012 - 2018

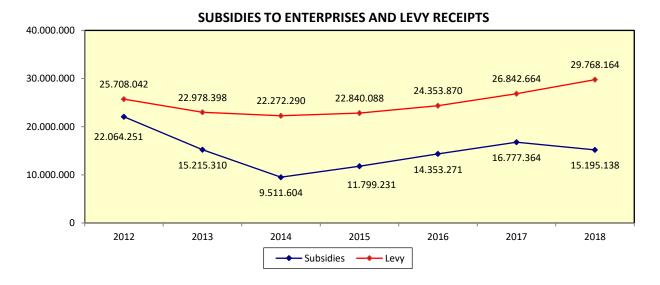
The HRDA considers the **assessment and evaluation of its activities and actions and its overall contribution** towards the Cypriot economy and society to be of vital importance. The aim is to identify possible weaknesses in order to take appropriate policy decisions and corrective measures and, at the same time, to promote good governance and transparency.

The HRDA prepares the study "Indicators of Participation in HRDA's activities» on a regular basis. **The main objective of the study** is the analysis of the participation in HRDA's activities during the period 2012–2018. The study analyses the number of enterprises which participated and received subsidies, the number of eligible enterprises which paid the Human Resource Development Levy, the subsidies provided to enterprises by the HRDA and the levy paid by enterprises.

The analysis includes those Schemes for which the enterprises receive a subsidy for the participation of their employees and does not include all the Schemes from which they benefit, such as the Schemes for the training and job placement of unemployed persons.

A. Overall Picture of Coverage Indicators for the HRDA's Activities

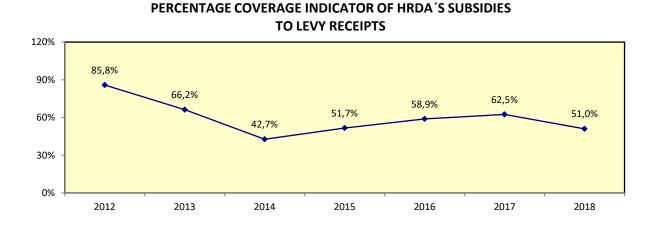
The **HRDA** subsidies to enterprises exhibited a significant decrease during 2018¹ compared to 2017 and reached $\leq 15,2m^2$ (-9,4%) while the Human Resource Development Levy contributions from enterprises continued their upward trend and increased to $\leq 29,8m$ (+10,9%).



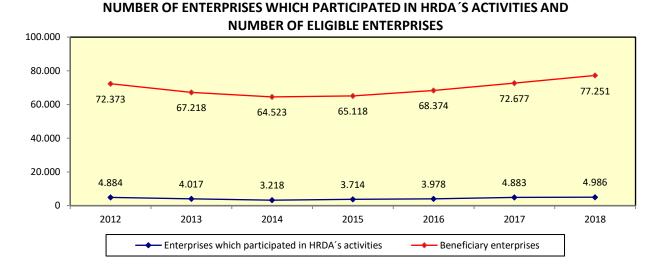
The **percentage coverage indicator of HRDA's subsidies to levy receipts** is calculated by dividing subsidies with levy receipts. In **2018**, the indicator **decreased significantly** to **51,0%** compared to 62,5% in 2017.

¹ A significantly higher number of subsidy applications from enterprises with a corresponding significantly higher amount of subsidies were pending and under review at the end of 2018 as compared to 2017.

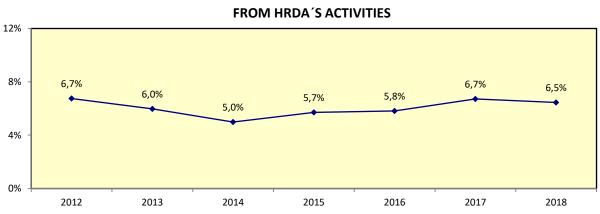
 $^{^2}$ In 2018, the total HRDA expenditure for human resource development, including the Schemes for the unemployed, amounted to €16.197.748. Thus, the subsidies granted to enterprises correspond to 93,8% of total expenditure.



In 2018, the number of enterprises which participated in HRDA's activities that provide subsidies to enterprises, has shown a slight increase and reached 4.986 enterprises (+2,1% compared to 2017), while the number of eligible enterprises has increased to 77.251 (+6,3% compared to 2017).



The percentage coverage indicator of enterprises benefiting from HRDA's activities that provide subsidies to enterprises, is calculated by dividing the number of participating enterprises with the number of eligible enterprises. In 2018, the indicator exhibited a minor decrease and reached 6,5% compared to 6,7% in 2017.

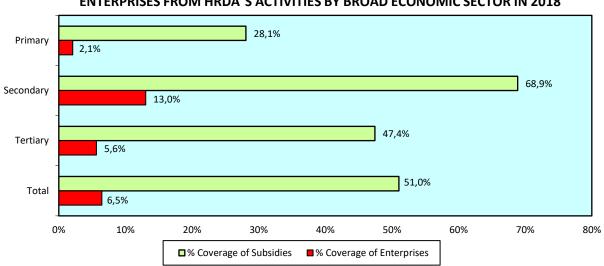


PERCENTAGE COVERAGE INDICATOR OF ENTERPRISES BENEFITING

The changes in the above indicators reflect the **planned adjustment of HRDA's priorities and resources**, in 2013 and 2014, towards actions for improving the employability of the unemployed, such as training and acquisition of work experience, while during the period 2015-2018 the recovery of the economy led to increases in the coverage indicators of HRDA's subsidies and enterprises.

B. Coverage Indicators by Economic Sectors in 2018

In 2018, the **secondary sector³** had the highest percentage coverage of HRDA's subsidies to levy receipts and of enterprises from HRDA's activities (68,9% and 13,0% respectively). On the contrary, the **primary sector⁴** had the lowest percentages (28,1% and 2,1% respectively). In the **tertiary sector⁵**, the percentage coverage of subsidies was 47,4% and the percentage coverage of enterprises was 5,6%.



PERCENTAGE COVERAGE OF HRDA'S SUBSIDIES TO LEVY RECEIPTS AND OF ENTERPRISES FROM HRDA'S ACTIVITIES BY BROAD ECONOMIC SECTOR IN 2018

The economic sectors with the highest percentage coverage of subsidies in 2018 were the Professional, scientific and technical activities, Manufacturing, Construction, Hotels and restaurants and Health and social work activities. Correspondingly, the sectors with the highest percentage coverage of enterprises were Mining and quarrying, Water supply, sewerage, waste management and remediation activities, Public administration and defence and Manufacturing.

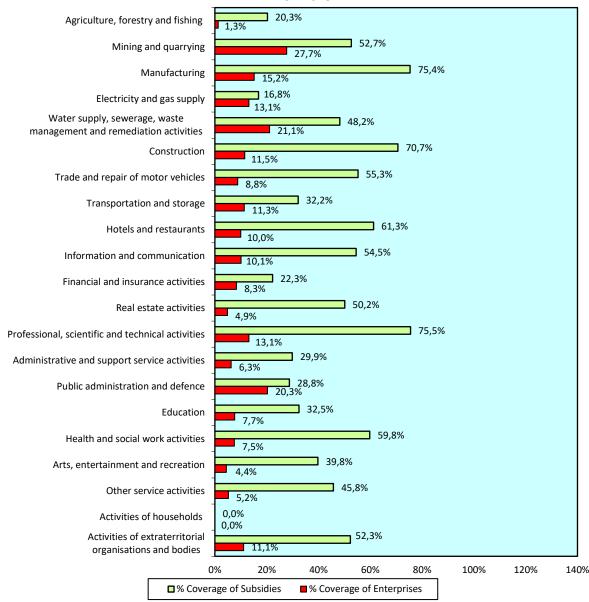
Excluding the Activities of households, the economic sectors with the lowest percentage coverage of enterprises are Agriculture, forestry and fishing, Arts, entertainment and recreation, Real estate activities and Other Service Activities. Possible reasons for the low participation could be the characteristics of these sectors, such as the small size of enterprises, the problems they encounter for releasing their staff and the limited supply of training programmes that meet their needs. The targeted supply of training activities, taking into consideration the characteristics of each sector, combined with the appropriate information for the availability of such programmes, are important factors for increasing their participation.

³ The **secondary sector** includes the following economic sectors: Manufacturing, Electricity and gas supply, Water supply, sewerage, waste management and remediation activities and Construction.

⁴ The **primary sector** includes the following economic sectors: Agriculture, forestry and fishing and Mining and quarrying.

⁵ The **tertiary sector** includes the following economic sectors: Trade and repair of motor vehicles, Transportation and storage, Hotels and restaurants, Information and communication, Financial and insurance activities, Real estate activities, Professional, scientific and technical activities, Administrative and support service activities, Public administration and defence, Education, Health and social work activities, Arts, entertainment and recreation, Other service activities, Activities of households and Activities of extraterritorial organisations and bodies.

PERCENTAGE COVERAGE OF HRDA'S SUBSIDIES TO LEVY RECEIPTS AND OF ENTERPRISES FROM HRDA'S ACTIVITIES IN THE 21 MAIN ECONOMIC SECTORS FOR 2018

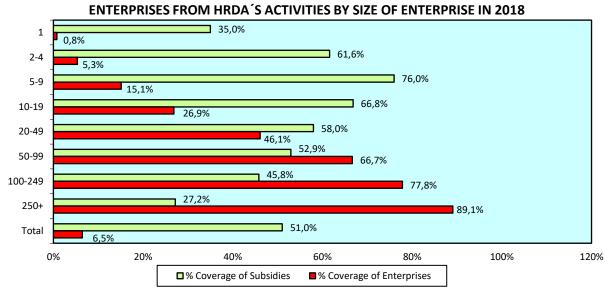


C. Coverage Indicators by Size of Enterprise in 2018

Although the **participation of small enterprises in HRDA's activities is quite low, these seem to benefit more, with considerable subsidies**, compared to the rest, since they have the highest percentage coverage of subsidies. This indicates the important benefits, that small enterprises participating in HRDA's Schemes enjoy.

The **limited participation of small enterprises in HRDA's activities** reflects the particular problems that these enterprises experience because of their size. The limited information, the difficulty in organising and implementing training programmes and the difficulties they encounter in releasing their staff are reasons restricting their participation in lifelong learning activities. An increase in their participation may be achieved through the **supply of programmes that better match their needs regarding the content and the training method used**. The use of flexible arrangements (for example programmes that combine training with practical coaching in the enterprise or learning through modular programmes of limited

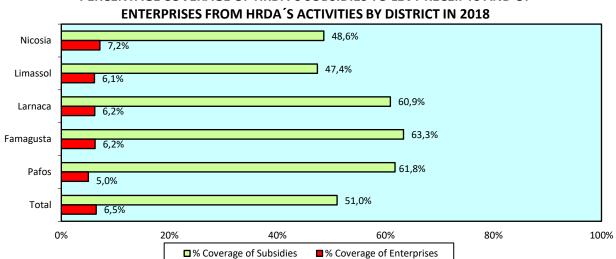
duration outside working hours), the promotion of alternative methods of learning utilizing information and communication technologies (for example distance learning (eLearning)), the provision of information for available programmes and raising awareness on the benefits of participation in lifelong learning activities, are indicatively mentioned.



PERCENTAGE COVERAGE OF HRDA'S SUBSIDIES TO LEVY RECEIPTS AND OF

D. **Coverage Indicators by District in 2018**

The highest percentage coverage of HRDA's subsidies to levy receipts in 2018 were observed in Famagusta (63,3%), in Pafos (61,8%) and in Larnaca (60,9%). Although Nicosia had the highest percentage coverage of enterprises (7,2%), it also had the second lowest percentage coverage of subsidies (48,6%) after Limassol (47,4%).



PERCENTAGE COVERAGE OF HRDA'S SUBSIDIES TO LEVY RECEIPTS AND OF

A future increased participation of enterprises in all districts other than Nicosia in HRDA's activities depends on the provision of training programmes which are compatible with their characteristics regarding their activities and size. Information on the availability of programmes, utilising all appropriate communication channels may also lead to further participation while targeted actions towards sectors on which these districts rely, such as construction, tourism and shipping, are also important.